

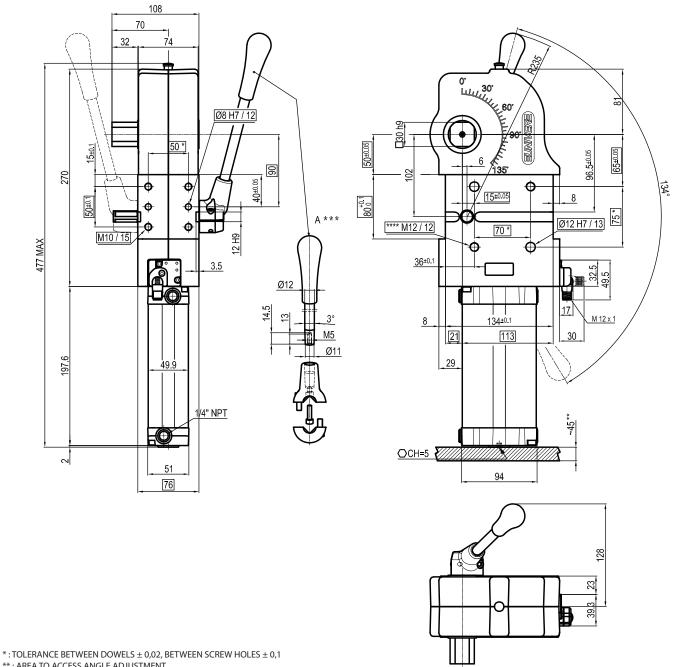
Size Ø	Cylinder bore Ø	Holding moment	Clamping moment (0,5 MPa)	Weight (clamping arm not included)
80	63 mm	4000 Nm	882 Nm	7,5 Kg

With hand lever

Electronic sensor with M12 swivel connector, from 0° to 90° Supply voltage: 10 ÷ 30 Vdc

IP code: IP 65





Size Ø	Cylinder bore Ø	Holding moment	Clamping moment (0,5 MPa)	Weight (clamping arm not included)
80	63 mm	4000 Nm	882 Nm	7,5 Kg

With hand lever

Electronic sensor with M12 swivel connector, from 0° to 90° Supply voltage: 10 ÷ 30 Vdc

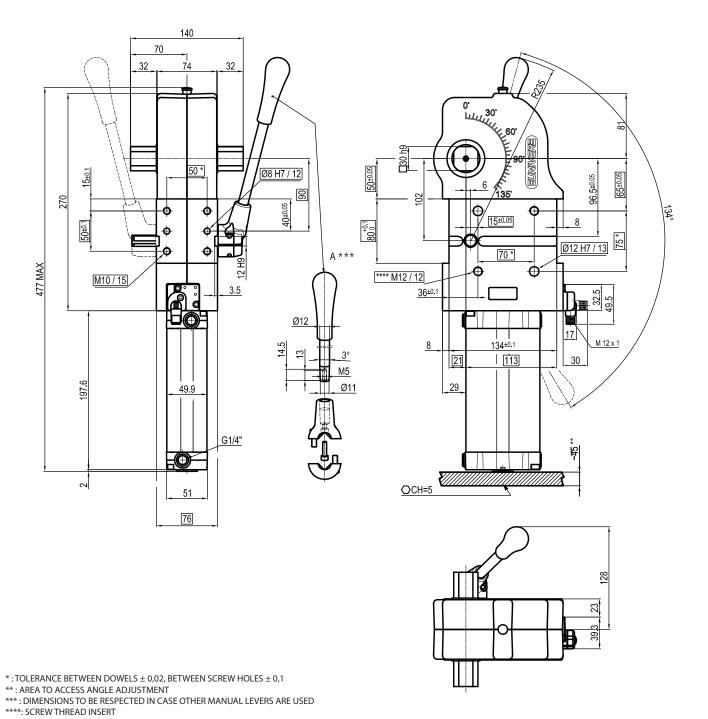
IP code: IP 65

^{**:} AREA TO ACCESS ANGLE ADJUSTMENT

^{*** :} DIMENSIONS TO BE RESPECTED IN CASE OTHER MANUAL LEVERS ARE USED

^{****:} SCREW THREAD INSERT





Size Ø	Cylinder bore Ø	Holding moment	Clamping moment (0,5 MPa)	Weight (clamping arm not included)
80	63 mm	4000 Nm	882 Nm	7,5 Kg

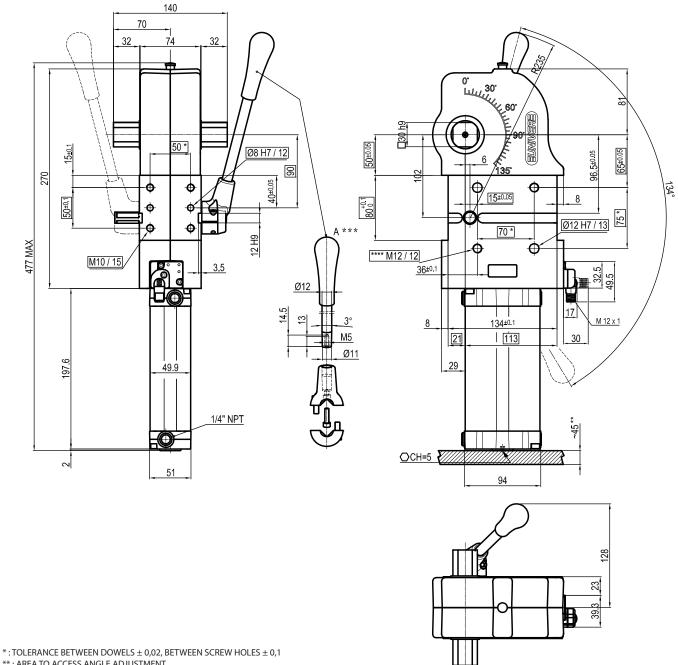
With hand lever

Electronic sensor with M12 swivel connector, from 0° to 90°

Supply voltage: 10 ÷ 30 Vdc

IP code: IP 65





Size Ø	Cylinder bore Ø	Holding moment	Clamping moment (0,5 MPa)	Weight (clamping arm not included)
80	63 mm	4000 Nm	882 Nm	7,5 Kg

With hand lever

Electronic sensor with M12 swivel connector, from 0° to 90° Supply voltage: 10 ÷ 30 Vdc

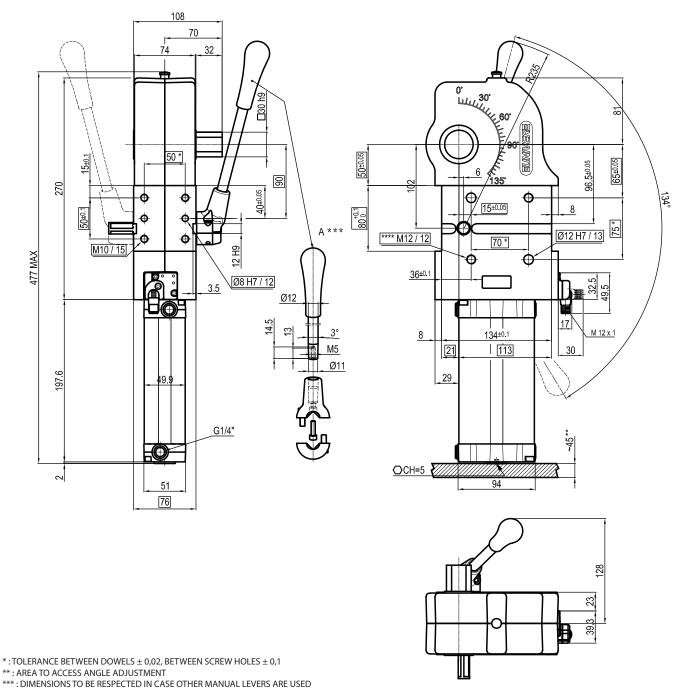
IP code: IP 65

^{**:} AREA TO ACCESS ANGLE ADJUSTMENT

^{*** :} DIMENSIONS TO BE RESPECTED IN CASE OTHER MANUAL LEVERS ARE USED

^{****:} SCREW THREAD INSERT





****: SCREW THREAD INSERT

Size	Cylinder bore	Holding	Clamping moment	Weight (clamping arm not included)
Ø	Ø	moment	(0,5 MPa)	
80	63 mm	4000 Nm	882 Nm	7,5 Kg

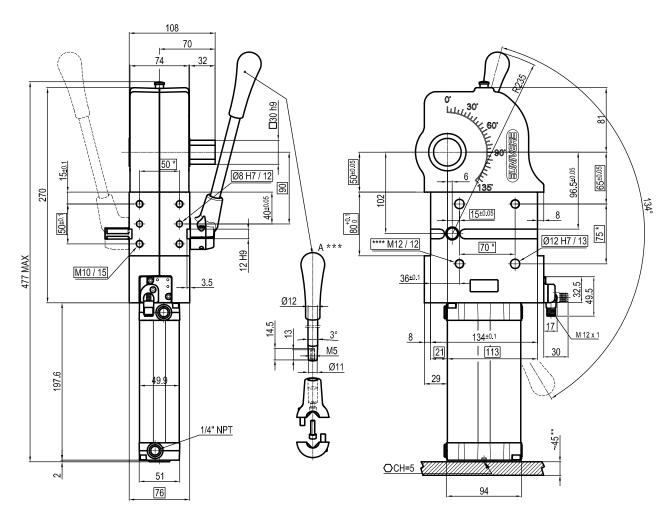
Min./Max. operating pressure: 0,4 / 0,6 MPa Operating temperature: 5° ÷ 45° C Opening angle: adjustable Without arm

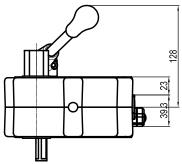
With hand lever

Electronic sensor with M12 swivel connector, from 0° to 90° Supply voltage: 10 ÷ 30 Vdc

IP code: IP 65







- *: TOLERANCE BETWEEN DOWELS \pm 0,02, BETWEEN SCREW HOLES \pm 0,1
- ** : AREA TO ACCESS ANGLE ADJUSTMENT
- *** : DIMENSIONS TO BE RESPECTED IN CASE OTHER MANUAL LEVERS ARE USED
- ****: SCREW THREAD INSERT

Size	Cylinder bore	Holding	Clamping moment	Weight (clamping arm not included)
Ø	Ø	moment	(0,5 MPa)	
80	63 mm	4000 Nm	882 Nm	7,5 Kg

With hand lever

Electronic sensor with M12 swivel connector, from 0° to 90° Supply voltage: $\mathbf{10} \div \mathbf{30 \, Vdc}$

IP code: IP 65