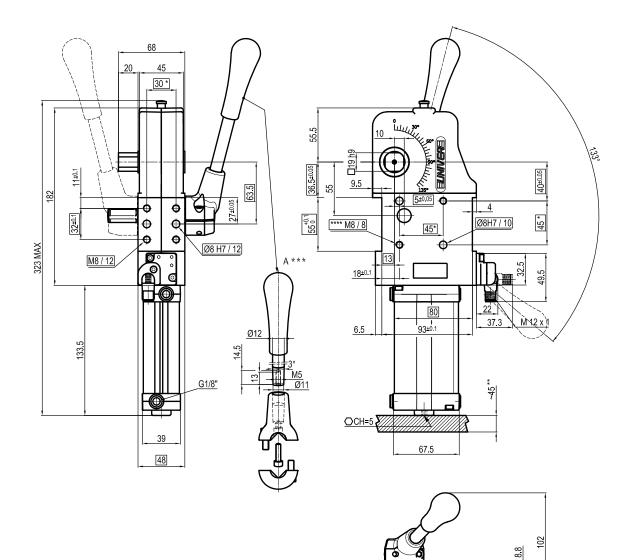


39.

Supply voltage: 10 ÷ 30 Vdc

Pneumatic ports on both sides

IP code: IP 65



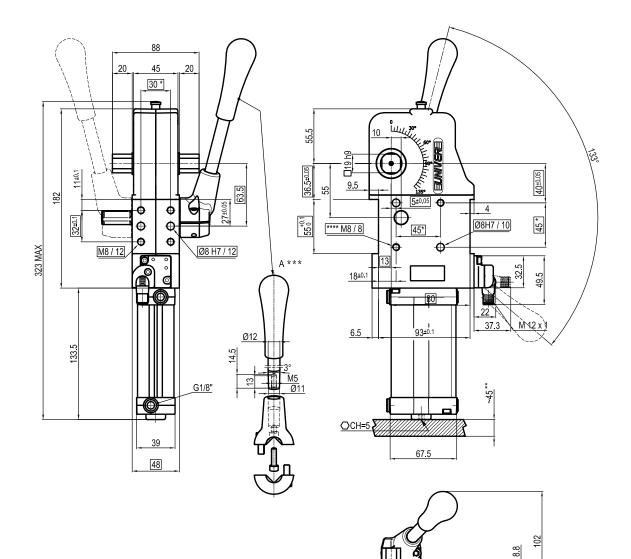
*: TOLERANCE BETWEEN DOWELS ± 0,02, BETWEEN SCREW HOLES ± 0,1

- ** : AREA TO ACCESS ANGLE ADJUSTMENT
- **** : DIMENSIONS TO BE RESPECTED IN CASE OTHER MANUAL LEVERS ARE USED ****: SCREW THREAD INSERT

Size Ø	Cylinder bore Ø	Holding moment	Clamping moment (0,5 MPa)	Weight (clamping arm not included)	Min./Max. operating pressure: 0,4 / 0,6 MPa Operating temperature: 5° ÷ 45° C Opening angle: adjustable
50	40 mm	600 Nm	171 Nm	2,8 Kg	Without arm
					With hand lever
					Electronic sensor with M12 swivel connector, from 0° to 90°

Subject to technical modifications without notice





* : TOLERANCE BETWEEN DOWELS \pm 0,02, BETWEEN SCREW HOLES \pm 0,1

- ** : AREA TO ACCESS ANGLE ADJUSTMENT
- **** : DIMENSIONS TO BE RESPECTED IN CASE OTHER MANUAL LEVERS ARE USED ****: SCREW THREAD INSERT

Size Ø	Cylinder bore Ø	Holding moment	Clamping moment (0,5 MPa)	Weight (clamping arm not included)	Min./Max. operating pressure: 0,4 / 0,6 MPa Operating temperature: 5° ÷ 45° C Opening angle: adjustable Without arm
50	40 mm	600 Nm	171 Nm	2,8 Kg	
					With hand lever

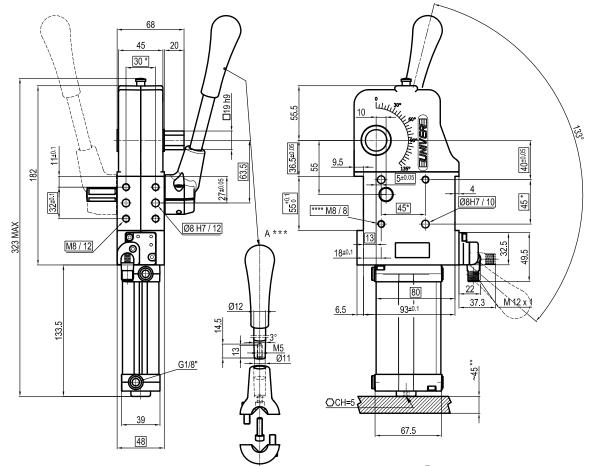
Subject to technical modifications without notice

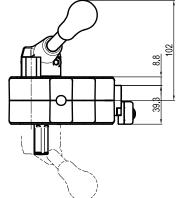
Operating temperature: 5° ÷ 45° C Opening angle: adjustable Without arm With hand lever Electronic sensor with M12 swivel connector, from 0° to 90° Supply voltage: 10 ÷ 30 Vdc IP code: IP 65 Pneumatic ports on both sides

39.

þ







* : TOLERANCE BETWEEN DOWELS \pm 0,02, BETWEEN SCREW HOLES \pm 0,1

- ** : AREA TO ACCESS ANGLE ADJUSTMENT
- **** : DIMENSIONS TO BE RESPECTED IN CASE OTHER MANUAL LEVERS ARE USED ****: SCREW THREAD INSERT

Size Ø	Cylinder bore Ø	Holding moment	Clamping moment (0,5 MPa)	Weight (clamping arm not included)	Opening angle: adjustable Without arm
50	40 mm	600 Nm	171 Nm	2,8 Kg	
					With hand lever

Subject to technical modifications without notice

Operating temperature: 5° ÷ 45° C Opening angle: adjustable Without arm With hand lever Electronic sensor with M12 swivel connector, from 0° to 90° Supply voltage: 10 ÷ 30 Vdc IP code: IP 65 Pneumatic ports on both sides