
Photoelectrics Retro-reflective, Polarized, Transistor Output Type PC50CNP06BAM.





- Range: 6 m
- Adjustable sensitivity
- . Modulated, visible red light, polarized
- Supply voltage: 10 to 30 VDC
- Output: 200 mA, NPN or PNP
- Make and break switching function selectable
- LED for output indication, signal stability and power ON
- Protection: reverse polarity, short-circuit, transients
- Cable and plug versions
- High degree of EMC
- Mute input





Product Description

The PC50CNP. is a family of general purpose polarized retro-reflective sensors in a compact square 17 x 50 x 50 mm reinforced PC/ABS-housing. They are useful in applications where basic sensors provide adequate sensing

performance. The long sensing range together with sensitivity adjustment gives a very flexible sensor. The DC types are with a transistor output and the configuration is fully programmable (NPN, PNP, NO and NC).

Ordering Key PC50CNP06BAM1MH

			J	u v	 v ==
Туре———					
Housing style ———					
Housing size—					
Housing material——					
Housing length———]			
Detection principle—					
Sensing distance——			_		
Output type —					
Output configuration —					
Connection type —					
Mute input —					
Mute active level ———					

Type Selection

Housing W x H x D	Range S _n	Mute	Ordering no. NPN & PNP cable Make & break switching	Ordering no. NPN & PNP plug Make & break switching
17 x 50 x 50 mm	6 m	High	PC 50 CNP 06 BAMH	PC 50 CNP 06 BAM1MH
17 x 50 x 50 mm	6 m	Low	PC 50 CNP 06 BAML	PC 50 CNP 06 BAM1ML

Note: Reflector to be ordered separately

Specifications

Rated operating distance (S_n)	Up to 6 m, with reflector type ER 4, ref. target
Blind zone	Max. 20 cm
Sensitivity	Adjustable by single-turn potentiometer
Hysteresis (H) Differential travel	3 - 20%
Temperature drift	≤ 0.5%/°C
Rated operational volt. (U _B)	10 to 30 VDC (ripple included)
Ripple (U _{rpp})	≤ 10%
Output current Continuous (I _e) Short-time (I)	≤ 200 mA ≤ 200 mA, (max. load capacity 100 nF)
No load supply current (I _o)	≤ 40 mA
Minimum operational current (I _m)	0.5 mA
OFF-state current (I _r)	Max. 100 μA

Voltage drop (U _d)	≤ 2.5 VDC @ 200 mA
Test input	
Impedance	10kΩ
Voltage	
Active high	> 8.5 VDC
Active low	< 3 VDC
Test input response time	
ON-OFF (t ₁)	≤ 200 ms
$ON-OFF(t_2)$	≤ 200 ms
Protection	Short-circuit, reverse polarity, transients
Light source	GaAlAs, LED, 660 nm
Light type	visible red, modulated
Sensing angle	± 2° at 1/2 range
Ambient light	Max. 5'000 lux
Operating frequency	500 Hz
Response time	
OFF-ON (t _{ON})	≤ 1 ms
ON-OFF (t _{OFF})	≤ 1 ms

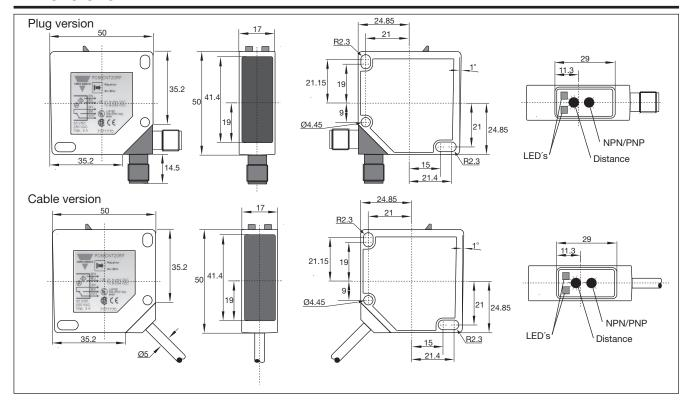


Specifications (cont.)

Power ON delay (t _v)	≤ 300 ms
Output function	
NPN and PNP	Switch selectable
Complementary function	Make and break (NO + NC)
Indication function	
Output ON	LED, yellow
Signal stability ON and power ON	LED, green
Environment	
Installation category	II (IEC 60664/60664A;
	60947-1)
Pollution degree	3 (IEC 60664/60664A;
	60947-1)
Degree of protection	IP 67 (IEC 60529; 60947-1)
Temperature	
Operating	-20° to +60°C (-4° to +140°F)
Storage	-25° to +80°C (-13° to +176°F)

Vibration	10 to 150 Hz, 0.5 mm/7.5 g (IEC 60068-2-6)
Shock	2 x 1 m & 100 x 0.5 m (IEC 60068-2-32)
Rated insulation voltage	50 VDC
Housing material Body Front glass Mounting bracket	PC/ABS, grey PMMA, red Steel, galvanized
Connection Cable Plug (M1) Cables for plug (M1)	PVC, grey, 2 m, 5 x 0.34 mm ² PBTP, M12 x 1 CON.1A-series
Weight	110 g
Approvals	UL
CE-marking	Yes

Dimensions

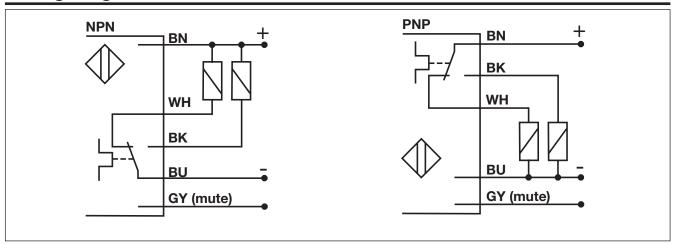




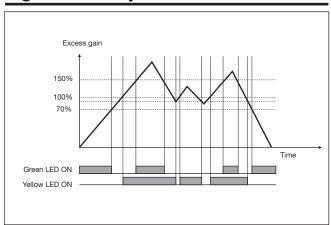
Operation Diagram

tv = Power ON delay					
Power supply					
Target present					
Object present					
Break (NC) Output ON	⊢tv⊣				
Make (NO) Output ON			ŀ	-tv -l	

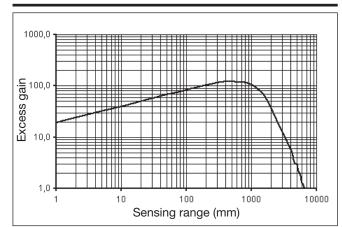
Wiring Diagrams



Signal Stability

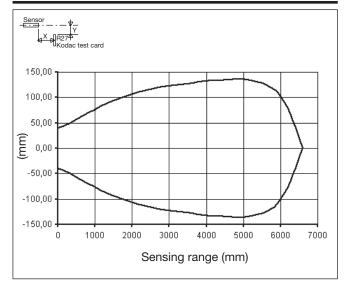


Excess Gain



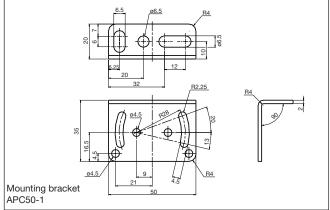


Detection Diagram

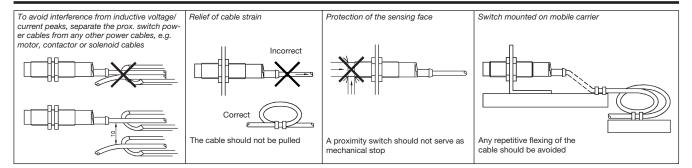


Delivery Contents

- Photoelectric switch: PC50CNP..
- Installation instruction
- Mounting bracket APC50-1
- Packaging: Cardboard box



Installation Hints



Accessories

• Reflectors:

ER-series

• Screwdriver for adjustment:

• Connector type CON.1A.. serie.

77-001